
Fluffy Gosling Neckwarmer

By Breean Elyse Miller



-1 skein of Misti Alpaca Chunky -Size US11 needles -Cable needle, 1" button, and a tapestry needle.

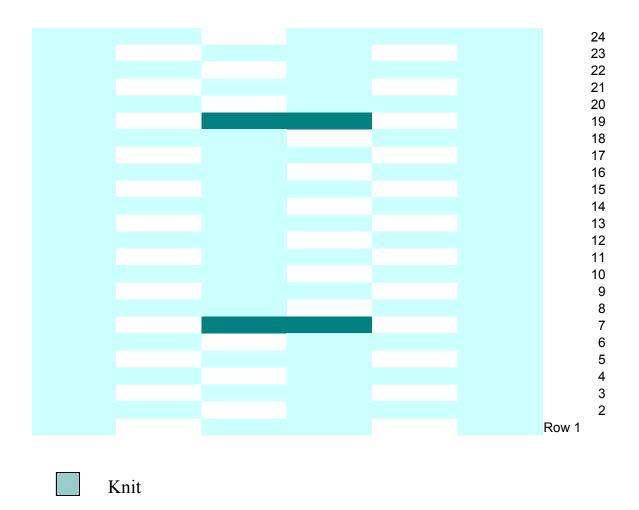
C8B: Place next 4 stitches onto cable needle and hold in back. K4, K4 from cable needle.

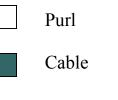
To get started: Cast on 24 stitches. Rows 1, 3, 5, 9, 11, 13, 15, 17, 21, 23 (RS): K4, P4, K8, P4, K4 Rows 2, 4, 6 (WS): K8, P4, K12 Row 7: K4, P4, C8B, P4, K4 Rows 8, 10, 12, 14, 16, 18: K12, P4, K8 Row 19: K4, P4, C8B, P4, K4 Rows 20, 22, 24: K8, P4, K12



Repeat Rows 1-24 four times for a short neckwarmer. Bind off in pattern on row 24 of last repeat. Work more repeats for longer neckwarmer or scarf. Weave in ends and block. Sew button to one end and push through loose part of fabric near cables.







© 2008 Breean Miller. All rights Reserved. To report error s with this pattern, contact breeanelyse@gmail.com http://breeanelyse.blogspot.com